MULTI-CONTEXT AND ENHANCED RECONSTRUCTION NETWORK FOR SINGLE IMAGE SUPER RESOLUTION

Jiqing Zhang¹, Chengjiang Long^{2*}, Yuxin Wang¹, Xin Yang^{1,4*}, Haiyang Mei¹, Baocai Yin^{1,3}

¹ Dalian University of Technology, ² Kitware Inc,
³ Peng Cheng Laboratory, ⁴ Beijing Technology and Business University

{zhangjiqing, mhy666}@mail.dlut.edu.cn, chengjiang.long@kitware.com, {wyx,xinyang,ybc}@dlut.edu.cn

ABSTRACT

Most existing single image super-resolution (SISR) methods continually increase the depth or width of networks, without adequately exploring contextual features which are essential for reconstruction. Moreover, such existing methods pay little attention to the final high-resolution(HR) image reconstruction step and therefore hinder the desired SR performance. In this paper, we propose a multi-context and enhanced reconstruction network (MCERN) for SISR. Specifically, a novel model named Multi-Context Block (MCB) which extracts more image contextual features with multibranch dilated convolution. Applying multiple MCBs with residual and dense connections, we can effectively extract contextual and hierarchical features for obtaining the coarse super-resolution result. Then an enhanced reconstruction block (ERB) is followed to extract essential spatial features on the high-resolution image to refine the coarse result to a better result. Extensive benchmark evaluations demonstrate the efficacy of our proposed MCERN in terms of metric accuracy and visual effects.

Index Terms— single image super-resolution, deep learning, multi-context block, enhanced reconstruction block.

1. INTRODUCTION

Single-image super-resolution (SISR) is a computer vision task that reconstructs a high-resolution (HR) image from a low-resolution (LR) image. It could be used in a variety of applications such as medical imaging, security, and surveillance imaging. The quality of the reconstructed HR image depends on how to extract and use the information from LR image. Since there are multiple HR images that can be downsampled to the same LR image and this is a one-to-many mapping relation to recover HR images from a LR image, SISR is an ill-posed and still challenging problem in the community.

Recently, convolutional neural networks (CNNs) [1, 2, 3, 4, 5, 6, 7] have been widely used to handle SISR owing to the powerful learning ability. In spite of remarkable

progress achieved in SISR, we observe that existing methods are still faced with two main limitations, first, for feature extraction, most methods blindly increase the depth or width of the network in order to enhance the ability of feature extraction of the network but ignore taking full use of the contextual features from LR image. The contextual feature information gradually disappears with the increase of the network depth; Second, for the HR image reconstruction process, most models only use LR spatial information and directly use an upsampling layer at the end of the network to reconstruct the HR image. These methods only focus on LR spatial information and make the network failed to explore useful cues in HR space for reconstructing visually pleasant SR image.

Such observations inspire us to make full use of contextual features and simultaneously distill features in LR and HR space for SISR. We propose a multi-context and enhanced reconstruction network (MCERN) to fully explore the contextual features in LR space for upsampling and further explore a reconstruction process after upsampling in a coarse-to-fine fashion with two stages for SISR. As illustrated in Figure 1, we design a multi-context block (MCB) and multiple multicontext integration blocks (MCIBs) with a skip connection for upsampling to obtain a coarse HR result at stage 1, and then an enhanced reconstruction block (ERB) is proposed to effectively extract essential features in HR space for reconstruction more details to refine the coarse HR result at stage 2.

Different from the existing methods, our MCB employs multi-branch dilated convolution to increase the receptive field for extracting more abundant contextual features, without introducing additional parameters. Combining multiple MCBs with a residual connection and dense connections, each MCIB is good at integrating rich contextual features from MCBs, and multiple MCIBs are stacked with residual connection to combine hierarchical fusion features for the recovery of missing local details with a convolution layer. Therefore, the combination of an MCB and multiple MCIBs can guarantee rich contextual features extracted in LR space for upsampling to achieve a good initial coarse HR result. Unlike MCB and MCIBs extracting LR features, we propose a simple but effective ERB which can explore local details in

^{*}This work was co-supervised by Chengjiang Long and Xin Yang. The corresponding author is Xin Yang.

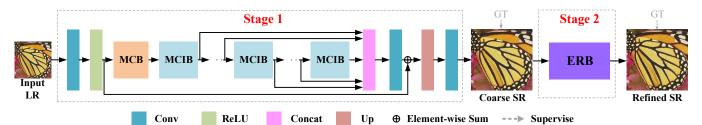


Fig. 1. The overview of our proposed MCERN network. First, a convolutional layer followed by the ReLU activation function is used to extract shallow features from the input RGB image. Second, the shallow features pass through MCB and multiple MCIBs and the output of each MCIB are concatenated to generate multi-level context-aware residual features. Third, the sub-pixel convolutional layer [8] followed by a convolutional layer is used to upsample the LR features to HR space and reconstruct a coarse SR image. Finally, the coarse SR image is fed to the ERB to obtain the final refined SR image.

HR space for reconstructing fine-detailed HR image. The intuition behind the ERB is that the information in LR space is limited and we believe features extracted in HR space could benefit a better recovery of local details. Such a coarse-to-fine network can robustly harvest abundant hierarchical and contextual features in both LR and HR spaces. Also, the welldesigned structure and the use of dilation convolution enable our proposed MCERN to be a light-weight network.

To sum up, the main contributions of this paper are: (1) our proposed two-stage MCERN network is able to robustly extract rich hierarchy and contextual features in both LR and HR spaces for recovering a visually pleasing HR image in a coarse-to-fine fashion; (2) an ERB with multiple convolution layers and ReLU activations is proposed to produce a residual map to further refine the initial SR result in HR space, which has not been sufficiently explored before; and (3) the well-designed MCB with multi-branch dilation convolutions and the simple yet effective ERB can guarantee our MCERN as a light-weighted network. We evaluate the proposed MCERN network on four benchmark datasets and the experiments demonstrate the effectiveness of our proposed MCERN in terms of metric accuracy and visual effects.

2. RELATED WORK

In this section, we briefly review recent deep learning methods based on pre-upsampling, post-upsampling, and sampling, which are developed to solve the SR problems.

Pre-upsampling based methods use bicubic interpolation to upsample LR image before the network extracts features, including SRCNN [1], VDSR [2], DRCN [3], DRFN [9] and MemNet [10]. As these methods learn the mapping in HR space, the raw features cannot be extracted from original LR images and the computation complexity of the network grows dramatically with the increase of the specific size of HR images. Moreover, these methods often produce visible reconstruction artifacts due to a lack of information from the LR space.

Post-upsampling based methods like ESPCN [8], EDSR [4], MSRN [11], RCAN [6], RDN [5], and CARN [12], directly extract features from input LR im-

ages and then use the features extracted in LR space to obtain HR images by a transposed/sub-pixel convolution layer. Compared with pre-upsampling based methods, the computational complexity of these methods is insensitive to the SR magnification scale. However, most of these methods, such as EDSR [4] and RDN [5], blindly increase the depth or width of the network to enhance the ability of feature extraction of the network and ignore taking full use of the contextual features from LR image. Moreover, these methods only focus on extracting information from LR space and pay no attention to utilizing HR space information for the reconstruction process.

Regarding sampling based methods [13, 14, 15], they adopt sampling methods with some strategies. For example, DBPN [14] exploits iterative up- and down- sampling layers, and provides an error feedback mechanism for projection errors at each stage.

It worths mentioning that our proposed two-stage MCERN network belongs to a post-upsampling method because we use MCB and multiple MCIBs to extract abundant contextual features on the input LR image at the first stage. Note that our ERB is also very similar to a pre-upsampling method because we further feed the coarse HR image to the ERB to recover more local details in the second stage.

3. PROPOSED METHOD

3.1. Network Architecture

As shown in Figure 1, our proposed MCERN consists of two stages to solve the SISR problem in a coarse-to-fine fashion. We design a **multi-context block** (MCB) and **multiple multicontext integration blocks** (MCIBs) to reconstruct a coarse SR result at stage 1. And at stage 2, we propose an **enhance reconstruction block** (ERB) in order to extract essential feature in HR space.

At stage 1, given an input low-resolution image I^{LR} , we first extract shallow features H_0 by

$$\begin{split} H_0 &= f_{MCB}(H_{raw}), \ H_{raw} = \delta(C_{1\times 1}^{64}(I^{LR})), \quad (1) \\ \text{where } C_{k\times k}^c \text{ represents convolution operation where kernel} \\ \text{size is } k\times k \text{ and the number of output channels is c; } \delta \text{ denotes} \end{split}$$

the rectified linear unit (ReLU) activation function; H_{raw} is the raw features directly extracted from input LR image; and f_{MCB} denotes the further feature extraction function by a MCB. Then, H_0 is fed to the contextual features extraction and fusion component for further feature extraction,

$$H_d = f_d(H_{d-1}) = f_d(f_{d-1}(\cdots f_1(H_0)\cdots)), \qquad (2)$$

where f_d denotes the d-th multi-context integration function and H_d and H_{d-1} are the output and input of the d-th MCIB, respectively. We set d = 3, that is, only three MCIBs are used in our actual network. Later, all $H_i, i \in [1, d]$, will be fused by applying convolution layers upon the concatenation of all the previous outputs of each MCIB, *i.e.*,

$$H_{fusion} = C_{1\times 1}^{64}([H_1, H_2, \cdots, H_d]),$$
(3)

where $[\cdot]$ denotes the concatenation operation. With the fused feature H_{fusion} which has incorporated hierarchical information, we can get the coarse super-resolution result by applying a convolution on contacting the upsampling upon H_{fusion} and the skip connection from the raw features H_{raw} , *i.e.*,

$$I_{coarse}^{SR} = C_{1\times 1}^3 (f_{up}(H_{fusion} + H_{raw})), \qquad (4)$$

where f_{up} denotes the transposed convolution operation.

At stage 2, we design an ERB (denoted as f_{refine}) to model image details (residuals) to get a better superresolution result:

$$I_{refined}^{SR} = f_{refine}(I_{coarse}^{SR}), \tag{5}$$

- - - C D

Finally, the overall loss function $L_{overall}$ is defined as:

$$L_{overall} = w_c L(I_{coarse}^{Sh}, I^{nh}) + w_r L(I_{refined}^{Sh}, I^{nh}), \quad (6)$$

where I^{HR} is the ground truth image, L is the mean absolute error (MAE) loss, w_c and w_r are the balancing parameters.

3.2. Multi-Context Block

In order to make sure our method can leverage more context to predict image details and simultaneously extract features with different contextual characteristics for reconstructing visually pleasing HR image, we propose a novel structure named Multi-Context Block (MCB).

A common operation to increase the receptive field is to cascade several convolution layers, as shown in Figure 2(a). In the cascading structure, as the depth of the network increases, the receptive field gradually increases. The output of every layer is concatenated to utilize multiple scales of receptive fields. As shown in Figure 2(b), a variety of contextual features can be obtained with parallel structure. In this parallel structure, to sample the input with different contextual information, multiple layers accept the same input and their outputs are fused.

As shown in Figure 2(c), we push the boundaries of cascading and parallel strategies to a novel compact structure to simultaneously distill features with different receptive fields

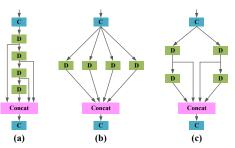
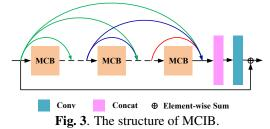


Fig. 2. Comparison of feature extraction structures for SR: (a) cascading structure, (b) parallel structure, and (c) our proposed compact structure. "C" and "D" denote traditional and dilated convolution (both with a ReLU activation function).



and contextual characteristics. Our proposed MCB contains two branches, which are used to extract different contextual features. Each branch consists of two cascaded convolutions, which are used to extract features with different receptive fields. We adopt the dilated convolution for widening the receptive field without additive parameters, which maintains the lightweight structure. Finally, we concatenate all features of different branches and depths and fuse them via a 1×1 convolution layer.

3.3. Multi-Context Integration Block

As MCB can effectively extract multiple contextual information from input features, inspired by [5], we further use a multi-context integration block (MCIB) based on MCB to harvest rich contextual features of different levels. Specifically, we stack multiple MCBs in a dense connection manner as shown in Figure 3. By doing so, each MCB in MCIB has access to all the previous MCB's output and thus could fully utilize them to further distill higher level contextual features. We then concatenate the outputs of each MCB and feed them into a 1×1 convolution to distill information that needs to be preserved, from contextual features of different levels. Here, we adopt the residual learning strategy to ease the difficulty of training. MCIB can be expressed as follows,

$$H_d = C_{1 \times 1}^{64}([H_{d-1}, H_{d,1}, \cdots, H_{d,e}]) + H_{d-1}, \quad (7)$$

where $H_{d,e}$ denotes the output of *e-th* MCB in *d*-th MCIB. Each MCIB contains six MCBs, *i.e.*, e = 6, and the dilation rates of these MCBs are set to 1, 2, 3, 3, 2, and 1, respectively.

As shown in Figure 1, we used three MCIBs and combined the outputs of each MCIB to obtain hierarchical contextual features used for reconstructing the initial HR image.

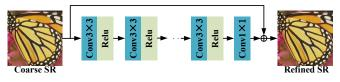


Fig. 4. The structure of our proposed ERB.

3.4. Enhance Reconstruction Block

We propose an enhance reconstruction block (ERB) to reconstruct a refined SR result from a coarse SR result. As shown in Figure 4, our proposed ERB contains six convolution layers with ReLU activation functions and then applies a 1×1 convolution layer to reduce the number of dimensions to three. We use the residual connection to merge the recovered details with the coarse SR result to recover a better SR result. Our network can fully extract image features information in both the LR space and the HR space with this coarse-to-fine fashion.

3.5. Implementation Details

We implement our approach in Pytorch and run experiments with a NVIDIA Titan V GPU. For training, we use 48×48 patches cropped from LR image as input and its corresponding HR patches as ground truth. Following [11, 12, 16, 17], we pre-process all the images by subtracting the mean RGB value of the DIV2K dataset [18] and augment the training data with random horizontal flips and 90° rotations. We train our model with ADAM optimizer [19] by setting $\beta_1 = 0.9$, $\beta_2 = 0.999$. The mini-batch size is set to 16. The learning rate is initialized as 0.0001 and decreases to half every 200 epoch. The number of total epochs is 1000. The balancing parameters w_c and w_r in Equation 6 are set to 1.

4. EXPERIMENT

4.1. Experimental Settings

For a fair comparison, we evaluate all methods with two commonly used metrics, *i.e.*, peak signal-to-noise ratio (PSNR) and structural similarity (SSIM) [23] on Y channel of transformed YCbCr space. Following [11, 12, 16, 17], we use the

Table 1. MCB architecture analysis. "Cascading" and "Parallel" denote the cascading and parallel architecture shown in Figure 2(a) and Figure 2(b), respectively; And MCB is our proposed multi-branch architecture shown in Figure 2(c).

Archi-	Set14	1 [20]	BSDS1	00 [21]	Urban1	Urban100 [22]	
tecture	PSNR	SSIM	PSNR	SSIM	PSNR	SSIM	
Cascading	33.67	0.9184	32.18	0.8987	32.37	0.9305	
Parallel	33.68	0.9184	32.20	0.8993	32.32	0.9304	
MCB(s=1)	33.77	0.9194	32.25	0.9006	32.47	0.9312	
MCB(s=x)	33.83	0.9196	32.27	0.9014	32.67	0.9336	

Table 2. The effectiveness of ERB.For a fair comparison, we move the ERB to the front of the upsampling to ensure that the depth of MCERN w/o and w/ ERB are the same.

MCERN	Set5	[24]	Set14	1 [20]	Urban100 [22]		
MCERN	PSNR	SSIM	PSNR	SSIM	PSNR	SSIM	
w/o ERB	38.10	0.9608	33.74	0.9191	32.33	0.9304	
w/ ERB	38.20	0.9612	33.83	0.9196	32.67	0.9336	

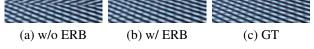


Fig. 5. Qualitative comparisons of the effectiveness of ERB.

DIV2K [18] dataset for training and four datasets - Set5 [24], Set14 [20], BSDS100 [21], and Urban100 [22] for evaluation.

4.2. Effectiveness of MCB

In order to verify the effectiveness of our proposed MCB structure, first, we replace our MCB structure with the cascading structure (see Figure 2 (a)) or the parallel structure (see Figure 2 (b)). As shown in Table 1, we set d = 3, e = 6, and s = 1, the results suggest the multiple branches structure in the MCB is more efficient than cascading the structure and parallel structure structures under the same parameters. Then, to demonstrate the effectiveness of the dilated convolution with the dilation rate described in Section 3.3 (*i.e.*, the dilation rates of these six MCBs are set to 1, 2, 3, 3, 2, and 1, respectively), we compare dilation rate s are various (s = x) and all are 1 (s = 1). Similarly, we set d = 3 and e = 6. The results are summarized in Table 1.

The above two experiments show that MCB is an effective structure, which can extract different contextual features through two branches, and extract features in different receptive fields through two cascaded convolutional layers in each branch. And combining multiple MCBs into one MCIB, the MCIB can adaptively integrate different contextual features from the MCB.

4.3. Effectiveness of ERB

To prove that the HR space information can improve the reconstruction results and the effectiveness of ERB, we move the ERB to the front of the upsampling to ensure that the depth of MCERN w/o and w/ ERB are the same. The results are summarized in Table 2, from which we can clearly observe that the performance with EBR works better than that without ERB. This observation suggests that our ERB is able to refine a coarse SR result to a more detailed one since it can continue to extract useful features from HR space. We also show the visual comparison in Figure 5. As we can, our ERB is able to correct the direction for black lines.

Table 3. Performance comparison to seven current state-of-the-art proposed methods with light-weighted model (< 6M parameters) in terms of PSNR and SSIM on four benchmarks with scale factors of $\times 2, \times 3, \times 4$. We denote the best performance and the second-best performance in red and blue, respectively.

Datasets	Scale	bicubic interpolation	VDSR [2] (CVPR'16)	LapSRN [13] (CVPR'17)	CARN [12] (CVPR'18)	SRMDNF [16] (CVPR'18)	NLRN [25] (NIPS'18)	MSRN [11] (ECCV'18)	FRSR [17] (CVPR'19)	Ours MCERN
Set5 [24]	$\begin{array}{c} \times 2 \\ \times 3 \\ \times 4 \end{array}$	36.66/0.9542 30.39/0.8682 28.42/0.8104	33.68/0.9201	37.52/0.9591 33.82/0.9227 31.54/0.8850	37.76/0.9590 34.29/0.9255 31.92/0.8903	37.79/0.9601 34.12/0.9254 31.96/0.8925	38.00/0.9603 34.27/0.9266 31.92/0.8916	38.08/0.9605 34.38/0.9262 32.07/0.8903	34.38/0.9262	38.20/0.9612 34.52/0.9282 32.24/0.8965
Set14 [20]	$\begin{array}{c} \times 2 \\ \times 3 \\ \times 4 \end{array}$	30.24/0.8688 27.55/0.7742 26.00/0.7027	29.86/0.8312	33.08/0.9130 29.87/0.8320 28.19/0.7720	33.52/0.9166 30.29/0.8407 28.42/0.7762	33.32/0.9159 30.04/0.8382 28.35/0.7787	33.46/0.9195 30.16/0.8374 28.36/0.7745	33.74/0.9170 30.34/0.8395 28.60/0.7751	30.27/0.8411	33.83/0.9196 30.42/0.8441 28.68/0.7844
BSDS100 [21]	$\begin{array}{c} \times 2 \\ \times 3 \\ \times 4 \end{array}$	29.56/0.8431 27.21/0.7385 25.96/0.6675		31.80/0.8950 28.82/0.7980 27.32/0.7270	32.09/0.8978 29.06/0.8034 27.44/0.7304	32.05/0.8985 28.97/0.8025 27.49/0.7337	32.19/0.8992 29.06/0.8026 27.48/0.7306	32.23/0.9013 29.08/0.8041 27.52/0.7273	29.11/0.8050	32.27/0.9014 29.17/0.8071 27.64/0.7382
Urban100 [22]	$\begin{array}{c} \times 2 \\ \times 3 \\ \times 4 \end{array}$	26.88/0.8403 24.46/0.7349 23.14/0.6577	27.15/0.8315	30.41/0.9101 27.07/0.8280 25.21/0.7560	31.51/0.9312 27.38/0.8404 25.63/0.7688	31.33/0.9204 27.57/0.8398 25.68/0.7731	31.82/0.9249 27.93/0.8453 25.79/0.7729	32.22/0.9326 28.08/0.8554 26.04/0.7896	28.33/0.8556	32.67/0.9336 28.46/0.8589 26.32/0.7934
	and the second second									
VDSR[2]	Lap	SRN[13]	CARN[12]	SRMDNF[16]	NLRN[25	5] MSRN	[11] FR	SR[17]	MCERN	GT
(25.35/0.9396)	(24.9	2/0.9398)	(26.12/0.9485)	(26.37/0.9493)	(26.91/0.94	87) (26.38/0.	9521) (27.0	8/0.9535) (2	27.72/0.9552)	(PSNR/SSIM)
	Ni.									
VDSR[2]	Lap	SRN[13]	CARN[12]	SRMDNF[16]	NLRN[25	5] MSRN	[11] FR	SR[17]	MCERN	GT
(24.98/0.8834)	(24.8	80/0.8815)	(24.92/0.8895)	(25.33/0.8953)	(25.91/0.90	55) (25.97/0.	9086) (25.7	1/0.9051) (2	26.56/0.9166)	(PSNR/SSIM)
Fig. 6. Visual comparison between different algorithms on different datasets with different scale factors $\times 2$ and $\times 3$.										

Table 4. Comparison with deep CNN-based state-of-thearts $1M = 10^6$, and $1G = 10^9$.

$a_{113,1111} = 10$, and $10 = 10$.								
Methods	Param	Multi-Adds	Set5 [24]					
Methods	M(ratio)	G(ratio)	PSNR/SSIM					
EDSR [4](CVPRW'17)	40.7(10.7)	93.8(9.3)	38.11/0.9602					
RDN [5](CVPR'18)	22.1(2.8)	51.0(5.1)	38.24/0.9614					
RCAN [6](ECCV'18)	15.4(4.1)	35.3(3.5)	38.27/0.9614					
SAN [26](CVPR'19)	15.7(4.1)	36.0(3.6)	38.31/0.9620					
DBPN [14](CVPR'18)	10.0(2.6)	34.7(3.4)	38.09/0.9600					
RNAN [27](ICLR'19)	8.3(2.2)	16.6(1.6)	38.17/0.9611					
MCERN	3.8(1.0)	10.1(1.0)	38.20/0.9612					

4.4. Comparisons with State-of-the-art Methods

To confirm the ability of the proposed network, we compare our proposed MCERN model with 7 current state-of-the-art light-weighted methods (with < 6M parameters): VDSR [2], LapSRN [13], CARN [12], SRMDNF [16], NLRN [25], MSRN [11], and FRSR [17].

We show the quantitative results in Table 3. Our proposed MCERN model outperforms the existing methods by a large margin on different datasets and upsampling scales. We also visualize two examples with different scales in Figure 6. Qualitatively, MCERN is able to generate a more visually pleasant image with clean details and sharp edges, while the SR images generated by other methods exhibit visible artifacts. It shows that our coarse-to-fine framework can fully extract rich contextual features in both LR and HR space,

We further compare our method with six state-of-the-art

methods with large parameters or heavy complicated calculations in Table 4. It can be seen that our proposed MCERN achieves comparable performance more efficiently (*e.g.* \geq 3 times faster than EDSR [4] and RDN [5]) with a much lighter network. For example, the number of parameters and Multi-Adds of EDSR [4] are 10.7 and 9.3 times than ours, but MCERN obtains 38.20 dB which is 0.09 dB better than EDSR [4]. The results show that our network can effectively extract contextual information, even though it is lightweight.

5. CONCLUSION

In this paper, we propose a novel and light-weighted MCERN network for SISR in a coarse-to-fine fashion to utilize the contextual information and focus on the reconstruction process after upsampling. Our well-designed MCB is good at increasing the receptive field and extracting rich contextual features. We combine multiple MCBs with residual connections and dense connections to form MCIBs for further extracting hierarchical and contextual features before upsampling to obtain the coarse result. Also, an ERB is proposed to focus on extracting essential HR space features after upsampling to refine the coarse result. Extensive evaluations on the benchmark datasets have demonstrated the efficacy of our proposed MCERN in terms of metric accuracy and visual effects. Our future work includes extending it for video SR, and applying it to solve multiple vision applications [28, 29].

ACKNOWLEDGEMENTS. This work was supported in part by the National Natural Science Foundation of China under Grant 91748104, Grant 61972067, Grant 61632006, Grant U1811463, Grant U1908214, Grant 61751203, Grant 61902053, in part by the National Key Research and Development Program of China under Grant 2018AAA0102003, Grant 2018YFC0910506, in part by the Open Research Fund of Beijing Key Laboratory of Big Data Technology for Food Safety (Project No. BTBD-2018KF).

6. REFERENCES

- Chao Dong, Chen Change Loy, Kaiming He, and Xiaoou Tang, "Image super-resolution using deep convolutional networks," *TPAMI*, 2016.
- [2] Jiwon Kim, Jung Kwon Lee, and Kyoung Mu Lee, "Accurate image super-resolution using very deep convolutional networks," in *CVPR*, 2016.
- [3] Jiwon Kim, Jung Kwon Lee, and Kyoung Mu Lee, "Deeply-recursive convolutional network for image super-resolution," in *CVPR*, 2016.
- [4] Bee Lim, Sanghyun Son, Heewon Kim, Seungjun Nah, and Kyoung Mu Lee, "Enhanced deep residual networks for single image super-resolution," in CVPRW, 2017.
- [5] Yulun Zhang, Yapeng Tian, Yu Kong, Bineng Zhong, and Yun Fu, "Residual dense network for image superresolution," in *CVPR*, 2018.
- [6] Yulun Zhang, Kunpeng Li, Kai Li, Lichen Wang, Bineng Zhong, and Yun Fu, "Image super-resolution using very deep residual channel attention networks," in *ECCV*, 2018.
- [7] Jianrui Cai, Hui Zeng, Hongwei Yong, Zisheng Cao, and Lei Zhang, "Toward real-world single image superresolution: A new benchmark and a new model," in *ICCV*, 2019.
- [8] Wenzhe Shi, Jose Caballero, Ferenc Huszár, Johannes Totz, Andrew P Aitken, Rob Bishop, Daniel Rueckert, and Zehan Wang, "Real-time single image and video super-resolution using an efficient sub-pixel convolutional neural network," in *CVPR*, 2016.
- [9] Xin Yang, Haiyang Mei, Jiqing Zhang, Ke Xu, Baocai Yin, Qiang Zhang, and Xiaopeng Wei, "Drfn: Deep recurrent fusion network for single-image superresolution with large factors," *IEEE TMM*, 2018.
- [10] Ying Tai, Jian Yang, Xiaoming Liu, and Chunyan Xu, "Memnet: A persistent memory network for image restoration," in *ICCV*, 2017.
- [11] Juncheng Li, Faming Fang, Kangfu Mei, and Guixu Zhang, "Multi-scale residual network for image super-resolution," in *ECCV*, 2018.
- [12] Namhyuk Ahn, Byungkon Kang, and Kyung-Ah Sohn, "Fast, accurate, and lightweight super-resolution with cascading residual network," in *ECCV*, 2018.

- [13] Wei-Sheng Lai, Jia-Bin Huang, Narendra Ahuja, and Ming-Hsuan Yang, "Deep laplacian pyramid networks for fast and accurate super-resolution," in *CVPR*, 2017.
- [14] Muhammad Haris, Gregory Shakhnarovich, and Norimichi Ukita, "Deep back-projection networks for superresolution," in CVPR, 2018.
- [15] Yajun Qiu, Ruxin Wang, Dapeng Tao, and Jun Cheng, "Embedded block residual network: A recursive restoration model for single-image super-resolution," in *ICCV*, 2019.
- [16] Kai Zhang, Wangmeng Zuo, and Lei Zhang, "Learning a single convolutional super-resolution network for multiple degradations," in *CVPR*, 2018.
- [17] Jae Woong Soh, Gu Yong Park, Junho Jo, and Nam Ik Cho, "Natural and realistic single image superresolution with explicit natural manifold discrimination," in *CVPR*, 2019.
- [18] Radu Timofte, Eirikur Agustsson, Luc Van Gool, Ming-Hsuan Yang, and Lei Zhang, "Ntire 2017 challenge on single image super-resolution: Methods and results," in *CVPRW*, 2017.
- [19] Diederik P. Kingma and Jimmy Lei Ba, "Adam: A method for stochastic optimization," in *ICLR*, 2015.
- [20] Roman Zeyde, Michael Elad, and Matan Protter, "On single image scale-up using sparse-representations," in *ICCS*, 2010.
- [21] Pablo Arbelaez, Michael Maire, Charless Fowlkes, and Jitendra Malik, "Contour detection and hierarchical image segmentation," *TPAMI*, 2011.
- [22] Jia-Bin Huang, Abhishek Singh, and Narendra Ahuja, "Single image super-resolution from transformed selfexemplars," in *CVPR*, 2015.
- [23] Zhou Wang, Alan C Bovik, Hamid R Sheikh, Eero P Simoncelli, et al., "Image quality assessment: from error visibility to structural similarity," *TIP*, 2004.
- [24] Marco Bevilacqua, Aline Roumy, Christine Guillemot, and Marie Line Alberi-Morel, "Low-complexity singleimage super-resolution based on nonnegative neighbor embedding," in *BMVC*, 2012.
- [25] Ding Liu, Bihan Wen, Yuchen Fan, Chen Change Loy, and Thomas S Huang, "Non-local recurrent network for image restoration," in *NIPS*, 2018.
- [26] Tao Dai, Jianrui Cai, Yongbing Zhang, Shu-Tao Xia, and Lei Zhang, "Second-order attention network for single image super-resolution," in *CVPR*, 2019.
- [27] Yulun Zhang, Kunpeng Li, Kai Li, Bineng Zhong, and Yun Fu, "Residual non-local attention networks for image restoration," in *ICLR*, 2019.
- [28] Chengjiang Long and Gang Hua, "Correlational gaussian processes for cross-domain visual recognition," in *CVPR*, 2017.
- [29] Gang Hua, Chengjiang Long, Ming Yang, and Yan Gao, "Collaborative active visual recognition from crowds: A distributed ensemble approach," *TPAMI*, 2018.